WAYNE BUILTA ELEMENTARY SCHOOL

Q 1835 APPLE VALLEY RD BOLINGBROOK, IL 60490 6548 **☎** (630) 226-4400

Grades: K-5 District: INDIAN PRAIRIE CUSD 204

8%

12%

9%

0%

Principal: Kim Stephens Superintendent: Dr.Karen Sullivan



25

average class

size

95%

teacher

retention

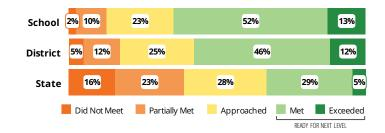
359

students

State Avg.

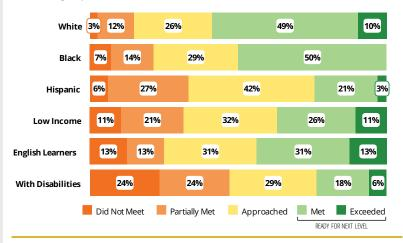


All Illinois students in grades 3-8 take the PARCC assessment each year. High school students take the PARCC in specific Math or English Language Arts (ELA) courses.



Success by Student Group

This display shows PARCC performance levels for each student group. No data is shown for groups with fewer than 10 students.



Student Characteristics

White	35%	Low Income
Black	6%	English Learners
Hispanic	9%	With Disabilities
Asian	46%	Homeless
American Indian	0%	
Two or More Races	5%	
Pacific Islander	0%	

School Environment

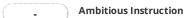


More Effective Leaders

Do principals and teachers implement a shared vision for success?

More Collaborative Teachers

Do teachers collaborate to promote professional growth?



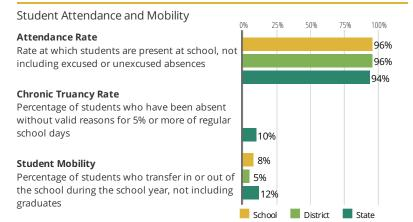
Are the classes challenging and engaging?

Supportive Environment

Is the school safe, demanding, and supportive?

More Involved Families

Does the entire staff build strong external relationships?



WAYNE BUILTA ELEMENTARY SCHOOL

School Highlights

Academic Courses

Indian Prairie School District 204 strives to help all students learn, develop, and apply the skills needed to be successful as learners and community members.

Career Development Courses and Programs

Physical Education, Heath and Wellness

Indian Prairie School District 204 Physical Education Department strives to help all students learn, develop, and apply the skills needed for daily participation in personal fitness and lifetime activities which contribute to a healthy lifestyle.

Athletics

Other Programs and Activities

Chess Club, Chorus, Parent Associations, Science Fair (STEM), Student Council/Government

School Personnel Resources

English as a Second Language Teacher, Librarian/Media Specialist, Reading Specialist, Special Education Teacher, Speech Language Pathologist-non teaching

School Awards

2012 Academic Excellent Award, IPEF Grant Recipient

Facilities

District Finance

Instructional Spending per Pupil includes only the activities directly dealing with the teaching of students or the interaction between teachers and students.



Operational Spending per Pupil includes all costs for overall operations in this school's district, including Instructional Spending, but excluding summer school, adult education, capital expenditures, and long-term debt payments.



Educator Measures

This school has had **2 principal(s)** over the past 6 years. In the last three years, an average of **95% of teachers** return to this school each year.

FOR MORE INFORMATION

Visit <u>IllinoisReportCard.com</u> to see additional details about each item of information for this school. There you will find charts spanning multiple years, detailed explanations, resources, more of the school's programs and activities, and powerful tools that let you dig deeper into data.

Most of this data has been collected by ISBE from school districts through data systems. Some information, such as the School Highlights, is entered directly by principals and can be updated throughout the year.